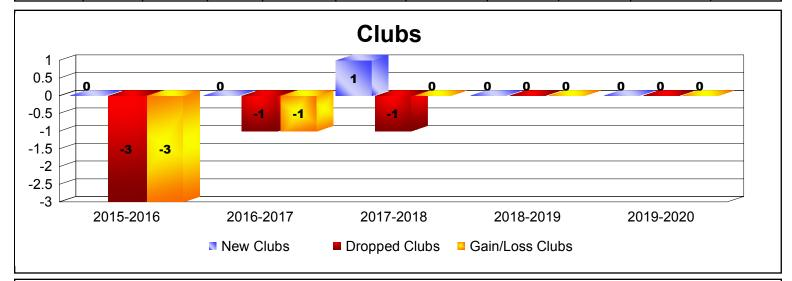
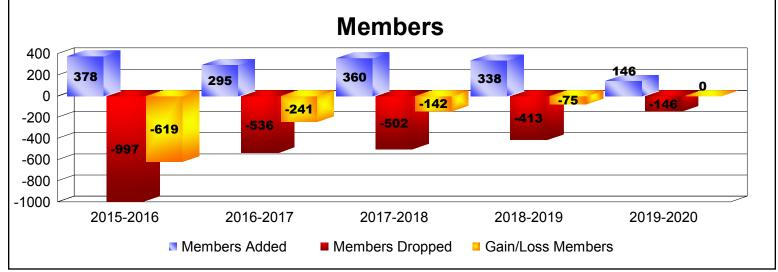
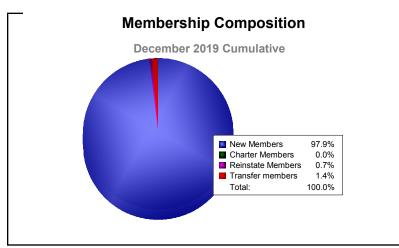
District 334 B

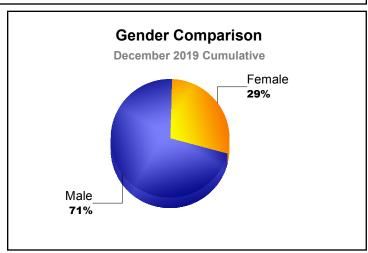
As of December 2019 Cumulative

Year	New Clubs	Dropped Clubs	Gain/ Loss Clubs	New Members	Charter Members	Reinstate Members	Transfer Members	Total Member Added	Total Members Dropped	Gain/ Loss Members
2015-2016	0	-3	-3	367	1	5	5	378	-997	-619
2016-2017	0	-1	-1	261	0	21	13	295	-536	-241
2017-2018	1	-1	0	316	23	9	12	360	-502	-142
2018-2019	0	0	0	327	0	2	9	338	-413	-75
2019-2020	0	0	0	143	0	1	2	146	-146	0
Average	0	-1	-1	283	5	8	8	303	-519	-215









MBR0065 Page 1 of 1 1/6/2020 4:33:25AM